

CASTLE

Belvoir

4,075/4,065 sq.ft.

44 ft. F/S COLLECTION

CASTLES OF CALEDON by MOSAIK HOMES

CASTLE BELVOIR • ELEVATION A • 4,075 SQ.FT. 44 ft. COLLECTION





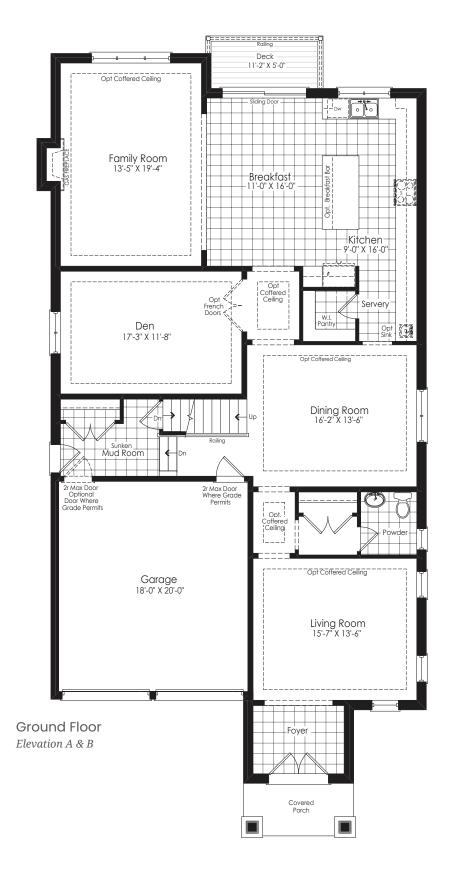
CASTLES OF CALEDON by MOSAIK HOMES

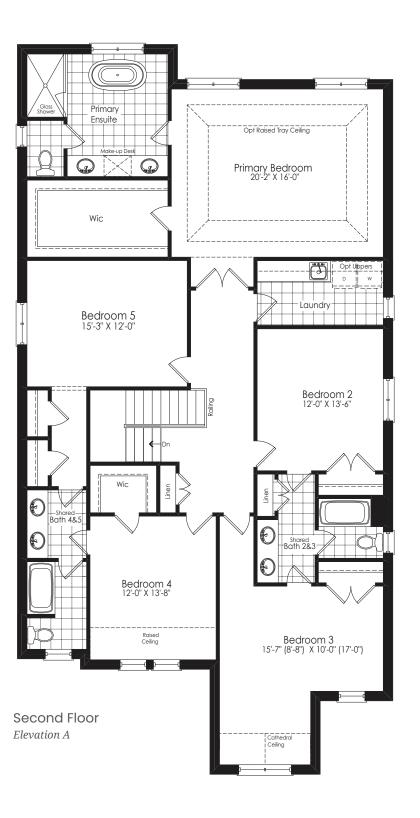
CASTLE BELVOIR • ELEVATION B • 4,065 SQ.FT. 44 ft. COLLECTION





CASTLE BELVOIR • ELEVATION A • 4,075 SQ.FT.



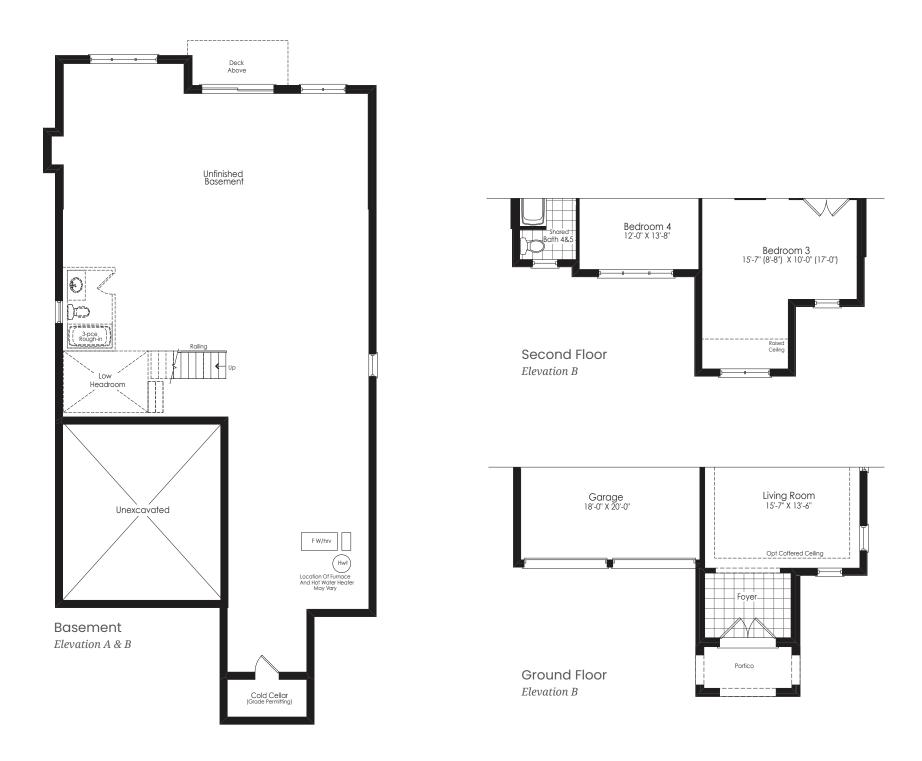




CASTLES OF CALEDON by MOSAIK HOMES

The floor plans and elevations shown are pre-construction plans and may be revised or improved as necessitated by architectural controls and the construction process. The measurements adhere to the rules and regulations of the TARION Warranty Corporation's official method for the calculation of floor area. Actual usable floor space may vary from the stated floor area. Railings on front porch only where required by O.B.C. Locations of furnace, hot water tank, posts and beams may vary and are to be determined by Vendor and Architect, Purchasers shall be deemed to accept the same. All images and renderings are artist concept only and subject to change. Side windows only if siting permits. E. & O.E. 44-4 DOVER 02/21

CASTLE BELVOIR . ELEVATION B . 4,065 SQ.FT.





CASTLES OF CALEDON by mosaik homes

The floor plans and elevations shown are pre-construction plans and may be revised or improved as necessitated by architectural controls and the construction process. The measurements adhere to the rules and regulations of the TARION Warranty Corporation's official method for the calculation of floor area. Actual usable floor space may vary from the stated floor area. Railings on front porch only where required by O.B.C. Locations of furnace, hot water tank, posts and beams may vary and are to be determined by Vendor and Architect, Purchasers shall be deemed to accept the same. All images and renderings are artist concept only and subject to change. Side windows only if siting permits. E. & O.E. 44-4 DOVER 02/21